

UNIFORM CATALOG







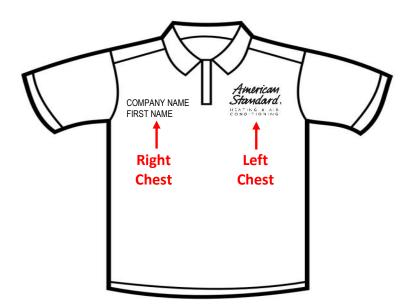
Shirts & Jackets

ADD CUSTOM EMBROIDERY TO YOUR ORDER

All prices include the American Standard logo, your printed company name, and your first name.

If you prefer to use your company logo instead of your printed company name, it will cost an additional \$9.33 per shirt plus a one-time setup fee of \$65

Please double check spelling, location, quantities, sizes, colors, etc for accuracy. All sales are final.



Pricing and availabilty are subject to change.



100% Cotton T-Shirt. 5180



- 6.1-ounce, 100% US-grown ring spun cotton
- 99/1 cotton/poly (Ash)
- 90/10 cotton/poly (Light Steel)
- 60/40 cotton/poly (Charcoal Heather, Oxford Grey)
- Tear-aw ay label
- Double-needle coverseamed crew neck
- Lay-flat collar
- Shoulder-to-shoulder taping
- Double-needle sleeves and hem
- Relaxed fit

Please note: This product is transitioning from tag-free labels to tear-aw ay labels. Your order may contain a combination of both labels.

CARE INSTRUCTIONS

Turn inside out. Machine wash cold. Dark colors separately.

Only non-chlorine bleach when needed. Tumble dry low. Cool iron if needed exclusive of decoration.

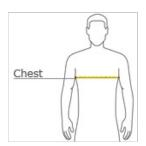


front



back

HOW TO MEASURE



CHEST WIDTH

Measure under the arm and around the fullest part of the chest with arms down, keeping tape horizontal.

SIZE CHART

		S	М	L	XL	2XL	3XL	
Ch	nest	34-36	38-40	42-44	46-48	50-52	54-56	

COLOR INFORMATION



Ash Athletic Re PMS COOL GRAY PMS 186C 7C



Light Blue PMS 283C



Light Steel



Lime



Carolina Blue PMS 2129C



Maroon PMS 504C



Charcoal Heather***



Natural PMS 468C



Deep Forest PMS 5535C



Navy C PMS 289C



Deep Red PMS 207 C



Orange PMS 172C



Deep Royal PMS 662C



Oxford Grey PMS NO MATCH



Denim Blue PMS 646C

Smoke Grey

PMS COOL GRAY



Heather Navy PMS NO MATCH



Heather Red CH PMS NO MATCH



Yellow PMS 106C

*Not all sizes are available in every color.



100% Cotton T-Shirt with Pocket. 5190



- 6.1-ounce, 100% ring spun cotton
- 90/10 cotton/ poly (Light Steel)
- 99/1 cotton/poly (Ash)
- 60/40 cotton/poly (Charcoal Heather)
- Tear-aw ay label
- Lay-flat collar
- Double-needle coverseamed neck and sleeves
- Shoulder-to-shoulder taping
- Double-needle, 5-point left chest pocket

Please note: This product is transitioning from tag-free labels to tear-aw ay labels. Your order may contain a combination of both labels.

CARE INSTRUCTIONS

Turn inside out. Machine wash cold. Dark colors separately. Only non-chlorine bleach when needed. Tumble dry low. Cool iron if needed exclusive of decoration.

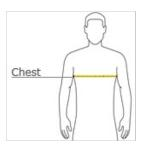


front



back

HOW TO MEASURE



CHEST WIDTH

Measure under the arm and around the fullest part of the chest with arms down, keeping tape horizontal.

SIZE CHART

	S	М	L	XL	2XL	3XL
Chest	34-36	38-40	42-44	46-48	50-52	54-56

COLOR INFORMATION



7 C

Black PMS COOL GREY PMS BLACK 6C







Charcoal Heather Deep Forest PMS NO MATCH PMS 5535C



Deep Red PMS 207C



Deep Royal PMS 662C



Denim Blue PMS 646C



Light Steel PMS 656C



Navv PMS 289C



Orange PMS 172C



PMS WARM GRAY 3C





*Not all sizes are available in every color.



Authentic 100% Cotton Long Sleeve T-Shirt. 5586



- 6-ounce, 100% ComfortSoft® cotton
- 60/40 cotton/poly (Charcoal Heather)
- 99/1 cotton/poly (Ash)
- 90/10 cotton/poly (Light Steel)
- Tagless label
- Lay-flat collar
- Double-needle coverseamed neck
- Shoulder-to-shoulder taping
- Rib knit cuffs

Please note: This product is transitioning from tagged labels to tag-free and orders may contain a combination of both.

CARE INSTRUCTIONS

Turn inside out. Machine wash cold. Dark colors separately. Only non-chlorine bleach when needed. Tumble dry low. Cool iron if needed exclusive of decoration.

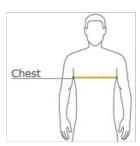


front



back

HOW TO MEASURE



CHEST WIDTH

Measure under the arm and around the fullest part of the chest with arms down, keeping tape horizontal.

SIZE CHART

	S	М	L	XL	2XL	3XL
Chest	34-36	38-40	42-44	46-48	50-52	54-56

COLOR INFORMATION



Ash** PMS COOL GRAY PMS BLACK 6C



PMS NO MATCH PMS 5535C





Deep Red PMS 207C



Deep Royal PMS 662C





PMS 289C



Orange



Smoke Grey PMS COOL GRAY



*Not all sizes are available in every color.

Hanes - Authentic Long Sleeve Pocket T-Shirt - 5596





- 6 oz./yd², 100% cotton jersey
- Ash is 99/1 cotton/polyester
- Light Steel is 90/10 cotton/polyester
- Charcoal Heather and Oxford Grey are 60/40 cotton/polyester
- Classic fit
- Set-in 1x1 ribbed crewneck
- Self-fabric neck tape for comfort
- Five-point left chest pocket
- Ribbed cuffs
- Double-needle bottom hem
- Quarter turned body
- Tear away label

Colors

White	Black	Deep Forest	Deep Red	Deep Royal	Light Steel	Navy	Orange
					A PLANTAGE OF THE PARTY OF THE		

	S	M	L	XL	2XL	3XL
Across Shoulders	17 1/4	19 1/4	21 1/4	23 1/4	25 1/4	27 1/4
Body Length	28	29	30	31	31 1/2	32
Chest Width (Laid Flat)	18	20	22	24	26	28
Sleeve Length	25 7/8	25 7/8	26 3/8	26 3/8	27 3/8	27 3/8

Red Kap - Deluxe Short Sleeve Uniform Shirt - SL60





- 4.5 oz./yd², 65/35 polyester/cotton Touchtex™ mock oxford
- Soil-release and wickable finish
- Lined placket with seven-button closure
- Two button-thru flap pockets
- Separate two-piece yoke
- Long sizes available in style SL60L

Colors



Finished Measurements

S M L XL 2XL 3XL 4XL 5XL

Sorry there are no specs for this product

Red Kap - Deluxe Long Sleeve Uniform Shirt - SL50





- 4.5 oz./yd², 65/35 polyester/cotton Touchtex™ mock oxford
- Soil-release and wickable finish
- Lined placket with seven-button closure
- Two button-thru flap pockets
- Separate two-piece yoke

Colors



Finished Measurements

S M L XL 2XL 3XL 4XL

Sorry there are no specs for this product



Red Kap[®] Short Sleeve Striped Industrial Work Shirt. CS20



This hardworking IL50 style has a professional stripe and is tested through 50 industrial launderer washes.

- 4.25-ounce, 65/35 poly/cotton with Touchtex™ technology for superior color retention, stain release and wickability
- Yarn-dyed fabric
- Open collar with sew n-in stays
- 7 buttons including button at neck
- Tw o button-through pockets
- Bartacked pencil stall on left pocket

CARE INSTRUCTIONS

Machine wash, tumble dry.

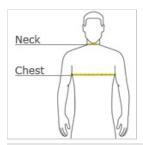


front



back

HOW TO MEASURE



CHEST WIDTH

Measure under the arm and around the fullest part of the chest with arms down, keeping tape horizontal.

NECK

Measure around the fullest part of the neck at the base.

SIZE CHART

	SR	MR	LR	XLR	2XLR	3XLR	4XLR	5XLR	6XLR
Chest	34 1/2 - 38	38 1/2 -42	42 1/2 - 46	46 1/2 - 50	50 1/2 - 53	53 1/2 - 56	56 1/2 - 59	59 1/2 - 62	62 1/2 - 65
Neck	13 5/8 - 14 1/2	14 5/8 - 15 1/2	15 5/8 - 16 1/2	16 5/8 - 17 1/2	17 5/8 - 18 1/2	18 5/8 - 19 1/2	19 5/8 - 20 1/2	20 5/8 - 21 1/2	21 5/8 - 22 1/2



Grey / Blue PMS 2135C



Grey / White PMS 7540C



Petrol Blue/ Navy PMS 7682C



White/ Blue PMS 2135C



Red Kap[®] Long Sleeve Striped Industrial Work Shirt. CS10



This hardworking IL50 style has a professional stripe and is tested through 50 industrial launderer washes.

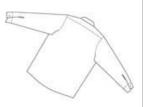
- $\qquad 4.25 \hbox{-ounce, } 65/35 \hbox{ poly/cotton with Touchtex} {}^{\rm TM} \hbox{ technology} \\ \hbox{for superior color retention, stain release and wickability}$
- Yarn-dyed fabric
- Open collar with sew n-in stays
- 7 buttons including button at neck
- Tw o button-through pockets
- Bartacked pencil stall on left pocket

CARE INSTRUCTIONS

Machine wash, tumble dry.

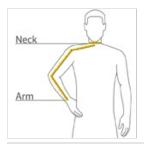


front



back

HOW TO MEASURE



NECK

Measure around the fullest part of the neck at the base.

ARM

Place hand on hip. Start at the center of the back of the neck and measure across the shoulder, to the elbow, and then down to the w rist.

SIZE CHART

	SR	MR	LR	XLR	2XLR	3XLR	4XLR	5XLR	6XLR
Neck	13 5/8 - 14 1/2	14 5/8 - 15 1/2	15 5/8 - 16 1/2	16 5/8 - 17 1/2	17 5/8 - 18 1/2	18 5/8 - 19 1/2	19 5/8 - 20 1/2	20 5/8 - 21 1/2	21 5/8 - 22 1/2



Blue/ White PMS 2135C



Grey/Blue PMS 2135C



Grey / White PMS 7540C



Petrol Blue/ Nav y PMS 7682C



White/ Blue PMS 2135C



Red Kap[®] Short Sleeve Industrial Work Shirt. SP24



Red Kap puts the toughest materials and advanced stay-clean technology into this shirt so you get the most out of it. This hardworking IL50 style is tested through 50 industrial launderer washes.

- 4.25-ounce, 65/35 poly/cotton with Touchtex™ technology for superior color retention, stain release and wickability
- Open collar with sew n-in stays
- 6 buttons with metal collar gripper closure at neck
- Tw o button-through pockets
- Bartacked pencil stall on left pocket

CARE INSTRUCTIONS

Machine wash, tumble dry.

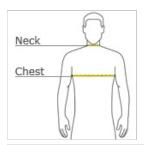


front



back

HOW TO MEASURE



CHEST WIDTH

Measure under the arm and around the fullest part of the chest with arms down, keeping tape horizontal.

NECK

Measure around the fullest part of the neck at the base.

SIZE CHART

	SR	MR	LR	XLR	2XLR	3XLR	4XLR	5XLR	6XLR
Chest	34 1/2 - 38	38 1/2 -42	42 1/2 - 46	46 1/2 - 50	50 1/2 - 53	53 1/2 - 56	56 1/2 - 59	59 1/2 - 62	62 1/2 - 65
Neck	13 5/8 - 14 1/2	14 5/8 - 15 1/2	15 5/8 - 16 1/2	16 5/8 - 17 1/2	17 5/8 - 18 1/2	18 5/8 - 19 1/2	19 5/8 - 20 1/2	20 5/8 - 21 1/2	21 5/8 - 22 1/2



Black PMS NTR BLACK



Charcoal PMS 7540C



PMS 409C



Light Blue PMS 7451C



Light Grey PMS 422C



Light Tan PMS 7536C



PMS 532C



Petrol Blue PMS 2135C



White



Red Kap[®] Long Sleeve Industrial Work Shirt. SP14



Red Kap puts the toughest materials and advanced stay-clean technology into this shirt so you get the most out of it. This hardworking IL50 style is tested through 50 industrial launderer washes.

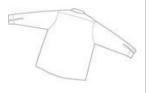
- 4.25-ounce, 65/35 poly/cotton with Touchtex[™] technology for superior color retention, stain release and wickability
- Open collar with sew n-in stays
- 6 button with metal collar gripper closure at neck
- Tw o button-through pockets
- Bartacked pencil stall on left pocket

CARE INSTRUCTIONS

Machine wash, tumble dry.

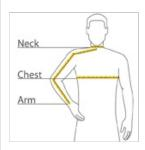


front



back

HOW TO MEASURE



CHEST WIDTH

Measure under the arm and around the fullest part of the chest with arms down, keeping tape horizontal.

NECK

Measure around the fullest part of the neck at the base.

ARM

Place hand on hip. Start at the center of the back of the neck and measure across the shoulder, to the elbow, and then down to the w rist.

SIZE CHART

	SR	MR	LR	XLR	2XLR	3XLR	4XLR	5XLR	6XLR
Chest	34 1/2 - 38	38 1/2 -42	42 1/2 - 46	46 1/2 - 50	50 1/2 - 53	53 1/2 - 56	56 1/2 - 59	59 1/2 - 62	62 1/2 - 65
Neck	13 5/8 - 14 1/2	14 5/8 - 15 1/2	15 5/8 - 16 1/2	16 5/8 - 17 1/2	17 5/8 - 18 1/2	18 5/8 - 19 1/2	19 5/8 - 20 1/2	20 5/8 - 21 1/2	21 5/8 - 22 1/2
Arm	34.25	34.75	35.25	35.75	36.25	36.75	37.25	37.75	38



Black
PMS NTR BLACK



Charcoal PMS 7540C



PMS 409C



Light Blue PMS 7451C



Light Green



Light Grey



PMS 7536C



PMS 532C




Petrol Blue PMS 2135C

Silk Touch Sport Shirt

PORT AUTHORITY





K500

- * 5-ounce * 65/35 poly/cotton pique * Flat knit collar and cuffs
- * Double-needle armholes and bottom hem * Side vents
- * Metal buttons with dyed-to-match rims

Finish	Finished Measurements in Inches												
Size	XS	S	М	L	XL	2XL	3XL	4XL	5XL	6XL			
Chest	19.5	21	22	24	26	27.5	29	30.5	31.5	33			
Body	25.5	26.5	30	31	32	33	33.5	34	34.5	35			
Sleeve	9	9.5	11	11.5	12	12.5	13	13.5	14	14.5			
Collar	15.5	16	16.5	17	17.5	18	18.5	19	19.5	20			

Chest width measured 1" below arm hole. Body length measured from center back neck seam to hem. Sleeve length measured from shoulder seam to hem. Collar measured by circumference.

Care Instructions:

Machine wash cold with like colors.

Do not bleach.

Tumble dry low.

Warm iron if necessary.

Col	ors	
Banana		Light Pink
Bark		Light Stone
Black		Mdtrn Blue
Burgundy		Mint Green
Coffee Bean		Navy
Cool Grey		Red
Court Green		Royal
Dark Green		Steel Grey
Eggplant		Stone
Gold		Texas Orng
Hibiscus		Tropical Pink
Light Blue		White
Maui Blue		Clover Green
Kelly Green		Lime
Maroon		Orange
Purple		Ultramarine

Please Note:

Colors shown are approximate and for reference only. For closest match see PMS colors, or for exact match, returnable samples and grommeted samples are available.

							10		Ottramanine
Color Ch	art								
Colors	Banana	Bark	Black	Burgundy	Coffee Bean	Cool Grey	Court Green	Dark Gre en	Eggplant
Textile PMS	13-0935TC	19-0809TC	19-4006TC	19-1617TC	19-1118TC	17-1501TC	16-5942TC	19-5320TC	19-3908TC
General PMS	1345C	Warm Grey 11C	Process Black	505C	497C	Cool Grey 8C	7482C	5535C	518C
Colors	Gold	Hibiscus	Light Blue	Light Pink	Light Stone	Mediterranean Blue	Mint Green	Navy	Red
Textile PMS	14-1045TC	16-1641TC	15-3920TC	14-1511TC	11-1404TC	18-3932TC	13-0212TC	19-3920TC	19-1764TC
General PMS	7411C	1785C	278C	699C	No Match	2726C	344C	533C	187C
Colors	Royal	Steel Grey	Stone	Texas Orange	Tropical Pink	White	Maui Blue	Clover Green	Kelly Green
Textile PMS	19-4044TC	18-0201TC	15-1214TC	18-1447TC	17-2127TC	11-0601TC	15-4415C	No Match	No Match
General PMS	2940	431C	466C	471C	225C	No Match	No Match	7498C	341C
Colors	Lime	Maroon	Orange	Purple	Ultramarine Blue				
Textile PMS	No Match	No Match	No Match	No Match	No Match				
General PMS	No Match	No Match	No Match	No Match	2727C				

Port Authority[®] Silk Touch™ Polo with Pocket. K500P



Our popular Silk Touch $^{\mbox{\tiny TM}}$ polo—enhanced with a left chest pocket.

- 5-ounce, 65/35 poly/cotton
- Flat knit collar and cuffs
- Metal buttons with dyed-to-match plastic rims
- Side vents

CARE INSTRUCTIONS

Machine Wash Cold With Like Colors. Do Not Bleach. Tumble Dry Low. Cool Iron, If Necessary.

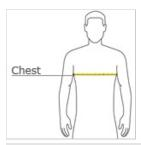


front



back

HOW TO MEASURE



CHEST WIDTH

Measure under the arm and around the fullest part of the chest with arms down, keeping tape horizontal.

SIZE CHART

	XS	S	М	L	XL	2XL	3XL	4XL	5XL	6XL
Chest	32-34	35-37	38-40	41-43	44-46	47-49	50-53	54-57	58-60	61-63



PMS NTR BLACK



Burgundy PMS 7428C



Cool Grey PMS 7539C



Dark Green PMS 5467C



Navy PMS 533C



PMS 187C



Royal PMS 3597C



Stone PMS 452 C



Ultramarine Blue PMS 7455C



White

Port Authority[®] Ladies Silk Touch™ Polo. L500



An enduring favorite, our comfortable classic polo is anything but ordinary. With superior wrinkle and shrink resistance, a silky soft hand and an incredible range of styles, sizes and colors, it's a first-rate choice for uniforming just about any

- 5-ounce, 65/35 poly/cotton pique
- Flat knit collar and cuffs
- Metal buttons with dyed-to-match plastic rims
- Double-needle armhole seams and hem
- Side vents

CARE INSTRUCTIONS

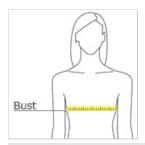
Machine Wash Cold With Like Colors. Do Not Bleach. Tumble Dry Low. Cool Iron, If Necessary.



front



HOW TO MEASURE



Measure under the arm and around the fullest part of the bust with arms down, keeping tape horizontal.

SIZE CHART

	XS	S	M	L	XL	XXL	3XL	4XL	5XL	6XL
Size	2	4/6	8/10	12/14	16/18	20/22	24/26	28/30	32/34	36/38
Bust	32-34	35-36	37-38	39-41	42-44	45-47	48-51	52-55	56-59	60-63

COLOR INFORMATION



Banana PMS 1345C



Gold PMS 143C



Purple PMS 7679C







PMS 7455C



Bright Lav ender Black PMS NTR BLACK PMS 2635C



Hibiscus

PMS 2348C

Kelly Green PMS 341C



Roy al PMS 3597C



Light Blue



Steel Grev PMS 7540C



Charcoal Heather Grey PMS 7540C



Light Pink PMS 196C

Stone



Strong Blue PMS 452 C PMS 2133C



Clov er Green PMS 7763C



PMS 2285C

Lime





Coffee Bean

PMS 476C



PMS 109C

Teal Green



Cool Grey

PMS 7539C



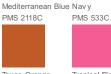
PMS 7715C



Texas Orange

Dark Green

PMS 5467C



Tropical Pink PMS 7584C PMS 2452C

Deep Berry

PMS 7650C



Eggplant PMS 7448C



Orange

PMS 172C

Turquoise PMS 3015C



Port Authority[®] Silk Touch™ Long Sleeve Polo. K500LS



A favorite for years, our Silk Touch $^{\text{TM}}$ polo is soft, supple and easy to care for. The silky smooth pique knit resists w rinkles w hile the classic long sleeve style looks great on everyone.

- 5-ounce, 65/35 poly/cotton pique
- Flat knit collar and cuffs
- Double-needle armhole seams and hem
- 3-button placket
- Metal buttons with dyed-to-match plastic rims
- Side vents

CARE INSTRUCTIONS

Machine Wash Cold With Like Colors. Do Not Bleach. Tumble Dry Low. Cool Iron, If Necessary.

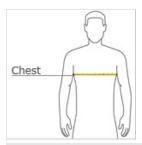


front



back

HOW TO MEASURE



CHEST WIDTH

Measure under the arm and around the fullest part of the chest with arms down, keeping tape horizontal.

SIZE CHART

	XS	S	М	L	XL	2XL	3XL	4XL	5XL	6XL
Chest	32-34	35-37	38-40	41-43	44-46	47-49	50-53	54-57	58-60	61-63



PMS NTR BLACK



Burgundy PMS 7428C



Cool Grey PMS 7539C



Dark Green PMS 5467C



Navy PMS 533C



Red PMS 187C



Royal PMS 3597C



PMS 452 C



White

Port Authority[®] Long Sleeve Silk Touch™ Polo with Pocket. K500LSP



A favorite for years, our Silk Touch™ polo is soft, supple and easy to care for. The silky smooth pique knit resists w rinkles w hile the classic long sleeve style looks great on everyone.

- 5-ounce, 65/35 poly/cotton pique
- Flat knit collar and cuffs
- Double-needle armhole seams and hem
- 3-button placket
- Metal buttons with dyed-to-match plastic rims
- Left chest pocket
- Side vents

CARE INSTRUCTIONS

Machine Wash Cold With Like Colors. Do Not Bleach. Tumble Dry Low. Cool Iron, If Necessary.




front



back

HOW TO MEASURE



CHEST WIDTH

Measure under the arm and around the fullest part of the chest with arms down, keeping tape horizontal.

SIZE CHART

	XS	S	M	L	XL	2XL	3XL	4XL
Chest	32-34	35-37	38-40	41-43	44-46	47-49	50-53	54-57



PMS NTR BLACK



PMS 533

Port Authority[®] Ladies Silk Touch™ Long Sleeve Polo. L500LS



A favorite for years, our Silk Touch™ polo is soft, supple and easy to care for. The silky smooth pique knit resists w rinkles w hile the classic long sleeve style looks great on everyone.

- 5-ounce, 65/35 poly/cott on pique
- Flat knit collar and cuffs
- Double-needle armhole seams and hem
- 3-button reverse placket
- Metal buttons with dyed-to-match plastic rims
- Open hem sleeves
- Side vents

CARE INSTRUCTIONS

Machine Wash Cold With Like Colors. Do Not Bleach. Tumble Dry Low. Cool Iron, If Necessary.

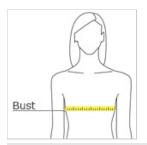


front



back

HOW TO MEASURE



BUST

Measure under the arm and around the fullest part of the bust with arms down, keeping tape horizontal.

SIZE CHART

	S	М	XS	XXL	3XL	4XL	L	XL
Size	4/6	8/10	2	20/22	24/26	28/30	12/14	16/18
Bust	35-36	37-38	32-34	45-47	48-51	52-55	39-41	42-44



PMS NTR BLACK



Burgundy PMS 7428C



Dark Green PMS 5467C



Navy PMS 533C



Red PMS 187C



Royal PMS 3597C



White

Port Authority[®] Silk Touch™ Performance Polo. K540



We took our legendary Silk Touch Polo and made it work even harder. The durable Silk Touch Performance Polo wicks moisture, resists snags and thanks to PosiCharge® technology, holds onto its color for a professional look that lasts. There's just no higher performing polo at this price.

- 4-ounce, 100% polyester double knit with PosiCharge technology; White is 4.3-ounce for increased coverage
- Self-fabric collar
- Tag-free label
- 3-button placket with dyed-to-match buttons
- Open hem sleeves

CARE INSTRUCTIONS

Machine Wash Cold, With Like Colors, Do Not Bleach, Do Not Use Fabric Softener, Tumble Dry Low, Remove Promptly, Cool Iron if Needed, Do Not Dry Clean

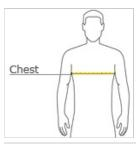


front



back

HOW TO MEASURE



CHEST WIDTH

Measure under the arm and around the fullest part of the chest with arms down, keeping tape horizontal.

SIZE CHART

	XS	S	М	L	XL	2XL	3XL	4XL	5XL	6XL
Chest	32-34	35-37	38-40	41-43	44-46	47-49	50-53	54-57	58-60	60-63



PMS NTR BLACK PMS 669C



Brilliant Blue PMS 7690C



Carolina Blue PMS 2142C



Dark Green PMS 5467C



Gusty Grey PMS COOL GRAY PMS 2285C



PMS 504C





Neon Orange



PMS NO MATCH PMS NO MATCH



Parcel Blue PMS 2183C



Pink Raspberry Red PMS RUBINE RED PMS 187C



Royal PMS 3597C



Steel Grey PMS 7540C



Teal Green PMS 7715C



White



PMS 533C





Port Authority[®] Ladies Silk Touch™ Performance **Polo.** L540



We took our legendary Silk Touch Polo and made it work even harder. The durable Silk Touch Performance Polo wicks moisture, resists snags and thanks to PosiCharge® technology, holds onto its color for a professional look that lasts. There's just no higher performing polo at this price.

- 4-ounce, 100% polyester double knit with PosiCharge technology; White is 4.3-ounce for increased coverage
- V-neck placket
- Self-fabric collar
- Tag-free label
- Open hem sleeves

If applying sublimation, special care must be taken throughout the process. Contact your decorator for more

CARE INSTRUCTIONS

Machine Wash Cold, With Like Colors, Do Not Bleach, Do Not Use Fabric Softener, Tumble Dry Low, Remove Promptly, Cool Iron if Needed, Do Not Dry Clean

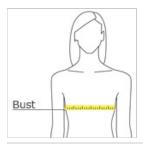


front



back

HOW TO MEASURE



BUST

Measure under the arm and around the fullest part of the bust with arms down, keeping tape horizontal.

SIZE CHART

	XS	S	М	L	XL	XXL	3XL	4XL
Size	2	4/6	8/10	12/14	16/18	20/22	24/26	28/30
Bust	32-34	35-36	37-38	39-41	42-44	45-47	48-51	52-55

COLOR INFORMATION



Bright Purple Black PMS NTR BLACK PMS 669C





Brilliant Blue PMS 7690C



Carolina Blue PMS 2142C



Dark Green PMS 5467C



Lime PMS 2285C



Maroon PMS 504C



Navy PMS 533C



Neon Orange PMS NO MATCH



Parcel Blue PMS 2183C



Pink Raspberry PMS RUBINE RED



PMS 187C

PMS 3597C



Steel Grey PMS 7540C



Teal Green PMS 7715C



White PMS NO MATCH

Port Authority[®] Silk Touch™ Performance Long Sleeve Polo. K540LS



We took our legendary Silk Touch Polo and made it w ork even harder. The durable Silk Touch Performance Long Sleeve Polo w icks moisture, resists snags and thanks to PosiCharge[®] technology, holds onto its color for a professional look that lasts. There's just no higher performing polo at this price.

- 4-ounce, 100% polyester double knit with PosiCharge technology; White is 4.3-ounce for increased coverage
- Self-fabric collar
- Tag-free label
- 3-button placket with dyed-to-match buttons
- Open hem sleeves

CARE INSTRUCTIONS

Machine wash cold with like colors, do not bleach, do not use softener. Tumble dry low, remove promptly. Cool iron if needed. Do not dry clean.

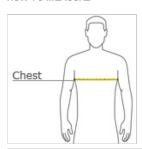


front



back

HOW TO MEASURE



CHEST WIDTH

Measure under the arm and around the fullest part of the chest with arms down, keeping tape horizontal.

SIZE CHART

	XS	S	М	L	XL	2XL	3XL	4XL
Chest	32-34	35-37	38-40	41-43	44-46	47-49	50-53	54-57



Black
PMS NTR BLACK



Brilliant Blue PMS 7690C



Carolina Blue PMS 2142C



Navy PMS 533C



Red PMS 187C



Royal



Steel Grey PMS 7540C



White

SPORT-TEK

Sport-Tek[®] Dri-Mesh[®] Polo. K469



Our double poly mesh construction wicks moisture better for superior breathability and comfort.

- 3.8-ounce, 100% polyester double knit mesh
- Double-needle arm seams, shoulders and hem
- Taped neck
- Flat knit collar
- 3-button placket
- Open hem sleeves
- Side vents

*Due to the nature of 100% polyester performance fabrics, special care must be taken throughout the screen printing process.

CARE INSTRUCTIONS

Machine wash cold with like colors. Do not bleach. Tumble dry low. Warm iron if necessary. Do not use fabric softeners.




front



back

HOW TO MEASURE



CHEST WIDTH

Measure under the arm and around the fullest part of the chest with arms down, keeping tape horizontal.

SIZE CHART

	XS	S	M	L	XL	2XL	3XL	4XL
Chest	32-34	35-37	38-40	41-43	44-46	47-49	50-53	54-57

COLOR INFORMATION



Black Blueberry
PMS NTR BLACK PMS 7682C



Sandstone Steel
PMS 7536 C PMS CL GY 11C



White

Bright Orange Forest Green PMS 172C PMS 553C



st Green Gold 553C PMS



Gold PMS 1235C



Kelly Green PMS 341C



Maroon PMS 504C



Navy PMS 5255C



Purple PMS 7672C



PMS 207C



PMS 654C

SPORT-TEK

Sport-Tek[®] Ladies Dri-Mesh[®] V-Neck Polo. L469



Our double poly mesh construction wicks moisture better for superior breathability and comfort.

- 3.8-ounce, 100% polyester double knit mesh
- Double-needle arm seams, shoulders and hem
- Taped neck
- Self-fabric Johnny collar

*Due to the nature of 100% polyester performance fabrics, special care must be taken throughout the screen printing process.

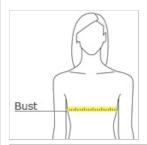
CARE INSTRUCTIONS

Machine wash warm with like colors. Do not bleach. Tumble dry low. Warm iron if necessary. Do not use fabric softeners.



front

HOW TO MEASURE



BUST

Measure under the arm and around the fullest part of the bust with arms down, keeping tape horizontal.

SIZE CHART

	XS	S	М	L	XL	XXL	3XL	4XL
Bust	31-33	34-35	36-37	38-40	41-42	43-45	46-49	50-53



Black PMS NTR BLACK



Blueberry PMS 7682C



Kelly Green PMS 341C



Maroon PMS 504C



Navy PMS 5255C



Purple PMS 7672C



Red PMS 207C



Royal PMS 654C



Steel PMS C1 GY 11C



White



Sport-Tek[®] Colorblock Micropique Sport-Wick[®] Polo. ST652



Modern colorblocking and snag resistance give this moisturewicking polo instant impact.

- 3.8-ounce, 100% polyester tricot
- Tag-free label
- Taped neck
- Colorblocking at shoulders, sleeves and sides
- Flat knit collar
- 3-button placket with dyed-to-match rubber buttons
- Set-in, open hem sleeves

Due to the nature of 100% polyester performance fabrics, special care must be taken throughout the printing process.

CARE INSTRUCTIONS

Machine w ash cold w ith like colors. Only non-chlorine bleach w hen needed. Tumble dry low. Do not use softener. Remove promptly. Cool iron if necessary. Do not dry clean

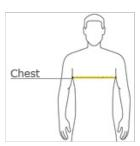


front



back

HOW TO MEASURE



CHEST WIDTH

Measure under the arm and around the fullest part of the chest with arms down, keeping tape horizontal.

SIZE CHART

	XS	S	М	L	XL	2XL	3XL	4XL
Chest	32-34	35-37	38-40	41-43	44-46	47-49	50-53	54-57



Iron Grey/ Black PMS NTR BLACK



Iron Grey/ Forest Green PMS 553C



Iron Grey / Maroon PMS 504C



Iron Grey / Purple PMS 7672C



Iron Grey / True Navy PMS 533C



Iron Grey / Tr Red PMS 200C



Iron Grey / True Royal PMS 7540C



Sport-Tek[®] Ladies Colorblock Micropique Sport-Wick[®] Polo. LST652

Modern colorblocking and snag resistance give this moisture-wicking polo instant impact.

- 3.8-ounce, 100% polyester tricot
- Tag-free label
- Taped neck
- Colorblocking at shoulders, sleeves and sides
- Self-fabric collar
- Open placket
- Set-in, open hem sleeves

Due to the nature of 100% polyester performance fabrics, special care must be taken throughout the printing process.

CARE INSTRUCTIONS

Machine w ash cold w ith like colors. Only non-chlorine bleach w hen needed. Tumble dry low. Do not use softener. Remove promptly. Cool iron if necessary. Do not dry clean

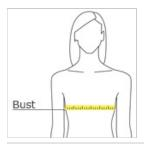


front



back

HOW TO MEASURE



BUST

Measure under the arm and around the fullest part of the bust with arms down, keeping tape horizontal.

SIZE CHART

	XS	S	М	L	XL	XXL	3XL	4XL
Size	2	4/6	8/10	12/14	16/18	20/22	24/26	28/30
Bust	32-34	35-36	37-38	39-41	42-44	45-47	48-51	52-55



Iron Grey/ Black PMS NTR BLACK



Iron Grey / Forest Green PMS 553C



Iron Grey / Maroon PMS 504C



Iron Grey / Pink Raspberry PMS 7425C



Iron Grey / Purple PMS 7672C



Iron Grey / True Red PMS 200C



Iron Grey / True Roy al PMS 7540C



Nike Dri-FIT Micro Pique 2.0 Polo NKDC1963



Tall sizes available in select colors: Anthracite, Black, Cool Grey, Game Royal, Gym Blue, Navy, University Red, Valor Blue, White

The best-selling Nike polo just got better. Still engineered from soft, stretchable micro pique fabric, the Nike Dri-FIT Micro Pique 2.0 Polo is now 5 styles strong. It delivers unparalleled comfort with Dri-FIT moisture management technology and features updated design lines and fit. Flat knit collar and threebutton placket. Rolled-forward shoulder seams, open hem sleeves and open hem. White or black pearlized buttons selected to complement the shirt color. Contrast Sw oosh logo is embroidered on the left sleeve. Made of 4.3-ounce, 100%polyester Dri-FIT fabric.

CARE INSTRUCTIONS

Machine Wash Cold. Wash Inside Out. Wash With Like Colors. Do Not Use Softeners. Do Not Use Bleach. Tumble Dry Low. Do Not Iron. Do Not Dry Clean.

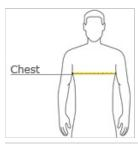






back

HOW TO MEASURE



CHEST WIDTH

Measure under the arm and around the fullest part of the chest with arms down, keeping tape horizontal.

SIZE CHART

	XS	S	М	L	XL	2XL	3XL	4XL	LT	XLT	2XLT	3XLT	4XLT
Chest	32-35	35-37 1/2	37 1/2-41	41-44	44-48 1/2	48 1/2 -53 1/2	53 1/2 - 58	58-63	41-44	44-48 1/2	48 1/2-53 1/2	53 1/2-58	58-63

COLOR INFORMATION



Anthracite PMS 432C



PMS 296C



PMS NTR BLACK PMS 9403C



Team Red PMS 188C





Tidal Blue University Red PMS 7468C PMS 200C



Brilliant Orange

PMS 1655C

Cool Grey PMS 424C

Urban Lilac

PMS 2078C





Court Purple



Valor Blue PMS 659C



Game Royal PMS 661C

Varsity Maize

PMS 123C





Vivid Pink PMS 205C



Lucid Green PMS 340C



PMS 3248C



Gym Blue

PMS 294C



Nike Ladies Dri-FIT Micro Pique 2.0 Polo NKDC1991



The best-selling Nike polo just got better. Still engineered from soft, stretchable micro pique fabric, the Nike Dri-FIT Micro Pique 2.0 Polo is now 5 styles strong. It delivers unparalleled comfort with Dri-FIT moisture management technology and features updated design lines and fit. Tailored for a feminine fit with a self-fabric collar, open neckline and side vents. Rolledforward shoulder seams, open hem sleeves and open hem. Contrast Sw oosh logo is embroidered on the left sleeve. Made of 4.3-ounce, 100% polyester Dri-FIT fabric.


CARE INSTRUCTIONS

Machine Wash Cold. Wash Inside Out. Wash With Like Colors. Do Not Use Softeners. Do Not Use Bleach. Tumble Dry Low. Do Not Iron. Do Not Dry Clean.





HOW TO MEASURE



BUST

Measure under the arm and around the fullest part of the bust with arms down, keeping tape horizontal.

SIZE CHART

	S	М	L	XL	2XL
Size	4/6	8/10	12/14	16/18	20/22
Bust	32 1/2-35 1/2	35 1/2 - 38	38-41	41-44 1/2	44 1/2 - 48 1/2



Anthracite PMS 432C



PMS 296C



Blue Tint PMS NTR BLACK PMS 9403C





Brilliant Orange PMS 1655C





PMS 424C



Court Purple PMS 7680C



Game Royal PMS 661C



Gorge Green PMS 2411C





Gym Blue PMS 294C



Lucid Green PMS 340C



PMS 3248C



Team Red PMS 188C



Tidal Blue PMS 7468C



University Red PMS 200C



Urban Lilac PMS 2078C



Valor Blue PMS 659C



Varsity Maize PMS 123C



Vivid Pink PMS 205C



White PMS NO MATCH



Nike Dri-FIT Classic Polo. 267020




Nike is known for classic polos engineered to take comfort to the next level. The Dri-FIT fabric technology delivers superior moisture management, while the stitch-trimmed shoulder panels and gussets make a distinctive difference. Flat knit collar, three-button placket and open hem sleeves. Pearlized buttons are selected to complement the shirt color. The contrast Sw oosh design trademark is embroidered on the left sleeve. Made of 4.7-ounce, 100% polyester Dri-FIT fabric. **CARE INSTRUCTIONS**

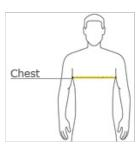
Machine wash cold, inside out, with like colors. Do not use softeners. Do not bleach. Tumble dry low. Do not iron. Do not dry clean.







HOW TO MEASURE



CHEST WIDTH

Measure under the arm and around the fullest part of the chest with arms down, keeping tape horizontal.

SIZE CHART

	XS	S	М	L	XL	2XL	3XL	4XL
Chest	32-35	35 - 37 1/2	37 1/2 - 41	41 - 44	44 - 48 1/2	48 1/2 - 53 1/2	53 1/2 - 58	58 - 63



PMS PROCESS BLACK C



Court Blue PMS 295C



Light Blue PMS 645C



Midnight Navy PMS 2767C



Varsity Red PMS 704C



White



Nike Ladies Dri-FIT Classic Polo. 286772



Nike is known for classic polos engineered to take comfort to the next level. The Dri-FIT fabric technology delivers superior moisture management, while the stitch-trimmed shoulder panels and gussets make a distinctive difference. Flat knit collar. Tailored for a feminine fit with a two-button Y-placket and flat knit cuffs. Pearlized buttons are selected to complement the shirt color. The contrast Swoosh design trademark is embroidered on the left sleeve. Made of 4.7-ounce, 100% polyester Dri-FIT fabric.

CARE INSTRUCTIONS

Machine w ash cold inside out w ith like colors. Do not use softeners. Do not use bleach. Tumble dry low. Do not use iron. Do not dry clean.

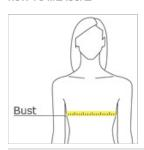


front



back

HOW TO MEASURE



BUST

Measure under the arm and around the fullest part of the bust with arms $\mbox{dow}\, n$, keeping tape horizontal.

SIZE CHART

	L	XL	2XL	S	M
Size	12/14	16/18	20	4/6	8/10
Bust	38 - 41	41 - 44 1/2	44 1/2 - 48 1/2	32 1/2 - 35 1/2	35 1/2 - 38



Black PMS PROCESS BLACK C



Light Blue PMS 645C



Midnight Navy PMS 2767C



Varsity Red PMS 704C



White



1370399 primeplus

Under Armour Men's Tech™ Polo

Features

- Textured fabric that's soft, light and breathable
- 3-button placket
- Self-fabric collar

Fabric

- 100% polyester
- Material wicks sweat and dries quickly
- Textured fabric that's soft, light and breathable
- Anti-odor technology prevents the growth of odor-causing microbes
- Material wicks sweat and dries fast

Sizes

■ S - 4XL

Product Specifications

	S	М	L	XL	2XL	3XL	4XL
BODY LENGTH	29	29.5	30	31	32	33	34
BODY WIDTH	20.25	21.75	23.25	24.75	26.25	27.75	29.25
SLEEVE LENGTH	9.5	9.75	10	10.25	10.5	10.75	11







(VIEW SIDE

9 Available Colors

Black/ Wht _001	For Grn/ Wh _301	Maroon/ Wht _609	Md Nw/ Wh _410	Purple/ Wht _500	Red/ White _600	Royal/ Wht _400	Stlh Gr/ Wh _008	Wht/ Md Gry _100
PMS 426c	PMS 5605c	PMS 504c	PMS 2380c	PMS 669c	PMS 200c	PMS 7687c	PMS 446c	PMS 663c



1370431

Under Armour Ladies' Tech™ Polo

Features

- Textured fabric that's soft, light and breathable
- 4-button placket
- Self-fabric collar

Fabric

- 100% polyester
- Material wicks sweat and dries quickly
- Textured fabric that's soft, light and breathable
- Anti-odor technology prevents the growth of odor-causing microbes
- Material wicks sweat and dries fast

Sizes

■ XS - 2XL

Product Specifications

	XS	S	М	L	XL	2XL
BODY LENGTH	25.5	26	26.625	27.25	27.875	28.5
BODY WIDTH	18	19	20	21.5	23	24.5
SLEEVE LENGTH	8	8.25	8.5	8.75	9	9.25







EW SIDE V

9 Available Colors

Black/ Wht _001	For Gm/ Wh _301	Maroon/ Wht _609	Md Nw/ Wh _410	Purple/ Wht _500	Red/ White _600	Royal/ Wht _400	Stlh Gr/ Wh	Wht/ Md _100
PMS 426c	PMS 5605c	PMS 504c	PMS 2380c	PMS 669c	PMS 200c	PMS 7687c	PMS 446c	PMS 663c



1377374

Under Armour Men's Performance 3.0 Golf Polo

Features

- Textured, soft anti-pick, anti-pill fabric has a snag-free finish
- Four-way stretch material moves better in every direction
- Updated placket with low-profile buttons for a modern, clean look
- Flat knit ribbed collar
- Loose fuller cut for complete comfort

Fabric

- 93% polyester, 7% elastane
- UPF 40 sun protection
- Material wicks sweat and dries really fast
- Anti-odor technology prevents the growth of odor-causing microbes

Sizes

■ S - 4XL



5 Available Colors

ı	
_	Blk/ Ptc Gry_001
	PMS 426c







Wht/ Pt Gry_100 PMS 663c



1377375

Under Armour Men's Performance 3.0 Colorblock Polo

Features

- Textured, soft anti-pick, anti-pill fabric has a snag-free finish
- Four-way stretch material moves better in every direction
- Updated placket with low-profile buttons for a modern, clean look
- Flat knit ribbed collar
- Loose fuller cut for complete comfort

Fabric

- 93% polyester, 7% elastane
- UPF 40 sun protection
- Material wicks sweat and dries really fast
- Anti-odor technology prevents the growth of odor-causing microbes

Sizes

■ S - 4XL



3 Available Colors







Paragon - Hatteras Performance Short Sleeve Fishing Shirt - 700





- 2.4 oz./yd², 100% ripstop performance polyester
- Paragon Plus moisture management properties
- Anti-microbial & wrinkle resistant finish
- UPF 40+ protection
- Button down collar
- Dyed-to-match buttons
- · Back shoulder vents with mesh insert
- Hook-and-loop rod holder

Colors

White	Black	Aluminum	Aqua Blue	Blue Mist	Navy

	S	M	L	XL	2XL	3XL	4XL
Body Length	29 1/2	30 1/2	31 1/2	32 1/2	33	33 1/2	34
Body Length Tolerance	1/2	1/2	1/2	1/2	1/2	1/2	1/2
Chest Tolerance	1/2	1/2	1/2	1/2	1/2	1/2	1/2
Chest Width (Laid Flat)	21 1/2	23	24 1/2	26	28	30	32
Sleeve Length (From Center Back)	19	20	21	22	22 1/2	23	23 1/2

Paragon - Kitty Hawk Performance Long Sleeve Fishing Shirt - 702





- 2.4 oz./yd², 100% ripstop performance polyester
- Paragon Plus moisture management properties
- Anti-microbial & wrinkle resistant finish
- UPF 40+ protection
- Button down collar
- Dyed-to-match buttons
- Back shoulder vents with mesh insert
- Hook-and-loop rod holder

Colors

White	Black	Aluminum	Aqua	Blue Mist	Navy
			Blue		

	S	M	L	XL	2XL	3XL	4XL
Body Length	29 1/2	30 1/2	31 1/2	32 1/2	33	33 1/2	34
Body Length Tolerance	1/2	1/2	1/2	1/2	1/2	1/2	1/2
Chest Tolerance	1/2	1/2	1/2	1/2	1/2	1/2	1/2
Chest Width (Laid Flat)	21 1/2	23	24 1/2	26	28	30	32
Sleeve Length (From Center Back)	34	35	36	37	37 1/2	38	38 1/2

Columbia - PFG BahamaTM II Short Sleeve Shirt - 101165





- 3 oz./yd², 100% Tactel® nylon taffeta
- Quick dry
- Hidden ventilation at shoulders
- Omni-Shade™ UPF 50 protection
- Chest pockets with Velcro closure
- Hook-and-loop rod holder with Columbia patch logo on left chest

Colors

White Collegiate C	ool Grey Fossil	Gulf Stream	Sail	Vivid Blue
--------------------	-----------------	----------------	------	------------

	S	M	L	XL	XXL	3X
Body Length Back	30 3/4	31 3/4	32 3/4	33 3/4	34 1/4	34 7/8
Chest Circumference	47 1/2	50 1/2	53 1/2	56 1/2	59 1/2	63 1/2
Sleeve Length	20	20 3/4	21 1/2	22 1/4	22 3/4	22 3/4

Columbia - PFG Bahama™ II Long Sleeve Shirt - 101162





- 3 oz./yd², 100% Tactel® nylon taffeta
- Relaxed fit
- Quick dry
- Chest pockets with velcro closure
- Hidden ventilation at shoulders
- Buttons at upper arm to convert to short sleeve
- Omni-Shade™ UPF 50 protection
- Hook-and-loop rod holder with Columbia patch logo on left chest

Colors

White	Black	Collegiate Cool Grey Fossil	Gulf Stream	Sail	Vivid Blue

Finished Measurements

	S	M	L	XL	XXL	3X
Body Length Back	30 3/4	31 3/4	32 3/4	33 3/4	34 1/4	34 7/8
Chest Circumference	44 1/2	50 1/2	53 1/2	56 1/2	59 1/2	63 1/2
Sleeve Length (From Center Back)	34	35	36	37	37	37 3/4

Short Sleeve Value Denim Shirt. SP11



With sturdy construction, a generous cut and soft garment washing, our Value Denim Shirt won't stretch your budget.

- 6.5-ounce, 100% cotton
- Double-needle stitching throughout
- Horn-tone buttons
- Left chest pocket
- Due to special finishing process, colors may vary.

CARE INSTRUCTIONS

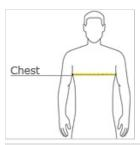
Machine wash cold with like colors. Do not bleach. Tumble dry low. Warm iron if necessary.



front



HOW TO MEASURE



CHEST WIDTH

Measure under the arm and around the fullest part of the chest with arms $\operatorname{dow} n$, keeping tape horizontal.

SIZE CHART

	•	XS	S	М	L	XL	2XL	3XL	4XL	5XL	6XL
Ch	est	32-34	35-37	38-40	41-43	44-46	47-49	50-53	54-57	58-60	61-63
Ne	ck	14 1/2 - 15	15 - 15 1/2	15 1/2 - 16	16 - 16 1/2	16 1/2 - 17	17 - 17 1/2	17 1/2 - 18	18 - 18 1/2	18 1/2 - 19	19 - 19 1/2



Faded Blue¹ PMS 645C



Ink Blue* PMS 534C

Ladies Short Sleeve Value Denim Shirt. LSP11



With sturdy construction, a generous cut and soft garment washing, our Value Denimshirt won't stretch your budget.

- 6.5-ounce, 100% cotton
- Double-needle stitching throughout
- Traditional, relaxed look
- Open collar
- Horn-tone buttons
- Due to special finishing process, colors may vary.

CARE INSTRUCTIONS

Machine wash cold with like colors. Do not bleach. Tumble dry low. Warm iron if necessary.




front



back

HOW TO MEASURE



BUST

Measure under the arm and around the fullest part of the bust with arms down, keeping tape horizontal.

SIZE CHART

	XS	XXL	3XL	4XL	S	М	L	XL
Size	2	20/22	24/26	28/30	4/6	8/10	12/14	16/18
Bust	32-34	45-47	48-51	52-55	35-36	37-38	39-41	42-44



Faded Blue³ PMS 645C



Ink Blue* PMS 534C

Long Sleeve Value Denim Shirt. SP10



With sturdy construction, a generous cut and soft garment washing, our Value Denim Shirt won't stretch your budget.

- 6.5-ounce, 100% cotton
- Double-needle stitching throughout
- Button-dow n collar
- Horn-tone buttons
- Left chest pocket
- Rounded adjustable cuffs
- Due to special finishing process, colors may vary.

CARE INSTRUCTIONS

Machine wash cold with like colors. Do not bleach. Tumble dry low. Warm iron if necessary.

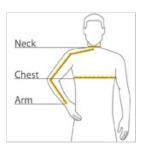


front



back

HOW TO MEASURE



CHEST WIDTH

Measure under the arm and around the fullest part of the chest with arms down, keeping tape horizontal.

NECK

Measure around the fullest part of the neck at the base.

ARM

Place hand on hip. Start at the center of the back of the neck and measure across the shoulder, to the elbow, and then down to the w rist.

SIZE CHART

	XS	S	М	L	XL	2XL	3XL	4XL	5XL	6XL
Chest	32-34	35-37	38-40	41-43	44-46	47-49	50-53	54-57	58-60	61-63
Neck	14 1/2 - 15	15 - 15 1/2	15 1/2 - 16	16 - 16 1/2	16 1/2 - 17	17 - 17 1/2	17 1/2 - 18	18 - 18 1/2	18 1/2 - 19	19 - 19 1/2
Arm	30 1/2	32	34	35	36 1/2	37 1/2	38 1/2	39 1/2	40 1/2	41 1/2



Faded Blue¹ PMS 645C



Ink Blue* PMS 534C

Ladies Long Sleeve Value Denim Shirt. LSP10



With sturdy construction, a generous cut and soft garment washing, our Value Denimshirt won't stretch your budget.

- 6.5-ounce, 100% cotton
- Double-needle stitching throughout
- Traditional, relaxed look
- Open collar
- Horn-tone buttons
- Rounded adjustable cuffs
- Due to special finishing process, colors may vary.

CARE INSTRUCTIONS

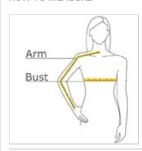
Machine wash cold with like colors. Do not bleach. Tumble dry low. Warm iron if necessary.



front



HOW TO MEASURE



BUST

Measure under the arm and around the fullest part of the bust with arms down, keeping tape horizontal.

ARM

Place hand on hip. Start at the center of the back of the neck and measure across the shoulder, to the elbow, and then down to the w rist.

SIZE CHART

	XS	S	М	L	XL	XXL	3XL	4XL
Size	2	4/6	8/10	12/14	16/18	20/22	24/26	28/30
Bust	32-34	35-36	37-38	39-41	42-44	45-47	48-51	52-55
Arm	30 - 30 3/4	30 3/4 - 31 1/2	31 1/2 - 32	32 - 32 1/2	32 - 32 1/2	33 - 33 3/8	33 3/8 - 33 3/4	33 3/4 - 34 1/2



Faded Blue* PMS 645C



Ink Blue* PMS 534C

Port Authority[®] Short Sleeve Easy Care Shirt.



This comfortable wash-and-wear shirt is indispensable for the workday. Wrinkle resistance makes this shirt a cut above the competition so you and your staff can be, too.

- 4.5-ounce, 55/45 cotton/poly
- Button-dow n collar
- Dyed-to-match buttons
- Left chest pocket
- Back box pleat
- White, Athletic Gold, Texas Orange, Red, Burgundy, Coffee Bean, Light Blue, Navy, Classic Navy, Steel Grey, Purple and Black have a Light Stone contrast neckband.
- Light Stone and Royal have a Classic Navy contrast neckband.
- Dark Green has a Navy contrast neckband.

CARE INSTRUCTIONS

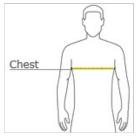
Machine wash warm with like colors. Do not bleach. Tumble dry low. Warm iron if necessary.



front



HOW TO MEASURE



CHEST WIDTH

Measure under the arm and around the fullest part of the chest with arms down, keeping tape horizontal.

SIZE CHART

	XS	S	М	L	XL	2XL	3XL	4XL	5XL	6XL
Chest	32-34	35-37	38-40	41-43	44-46	47-49	50-53	54-57	58-60	61-63
Neck	16 1/2	16 1/2	17	17 1/2	18 1/2	19 1/4	20	20 3/4	21 1/2	22 1/4

COLOR INFORMATION



Black/ Light Stone Burgundy/ Light PMS NTR BLACK Stone PMS 7428C



Purple/ Light Stone Red/ Light Stone PMS 7679C PMS 187C



Classic Navy/ Light Stone PMS 433c



Royal/ Classic PMS 7687C



PMS 7763C

PMS 7540C



Steel Grey / Light Stone



Court Green PMS 7724C



Stone PMS NO MATCH



Strong Blue

PMS 2133C

Dark Green/ Navy Light Blue/ Light PMS 5467C



Teal Green PMS 7715C



Light Stone/ Classic Navy PMS 9202C



Texas Orange/ Light Stone PMS 7584C



Maui Blue PMS 2200C



Mediterranean Blue Navy/ Light Stone PMS 2118C



Ultramarine Blue PMS 7455C



PMS 9202C



PMS 533C



Port Authority® Ladies Short Sleeve Easy Care



This comfortable wash-and-wear shirt is indispensable for the workday. Wrinkle resistance makes this shirt a cut above the competition so you and your staff can be, too.

- 4.5-ounce, 55/45 cotton/poly
- Traditional, relaxed look
- Open collar
- Dyed-to-match buttons
- White, Athletic Gold, Texas Orange, Red, Burgundy, Coffee Bean, Light Blue, Navy, Classic Navy, Steel Grey, Purple and Black have a Light Stone contrast neckband.
- Light Stone and Royal have a Classic Navy contrast neckband.
- Dark Green has a Navy contrast neckband.

CARE INSTRUCTIONS

Machine wash warm with like colors. Only non chlorine bleach when needed. Tumble dry low. Warm iron if necessary.

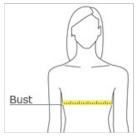


front



back

HOW TO MEASURE



BUST

Measure under the arm and around the fullest part of the bust with arms down, keeping tape horizontal.

SIZE CHART

	XS	S	М	L	XL	XXL	3XL	4XL	5XL	6XL
Size	2	4/6	8/10	12/14	16/18	20/22	24/26	28/30	32/34	36/38
Bust	32-34	35-36	37-38	39-41	42-44	45-47	48-51	52-55	56-59	60-63

COLOR INFORMATION



Black/ Light Stone Burgundy/ Light PMS NTR BLACK Stone





Mediterranean Blue Navy/ Light Stone Purple/ Light Stone Red/ Light Stone PMS 2118C PMS 533C



Clov er Green PMS 7763C



Court Green PMS 7724C



PMS 5467C



Dark Green/ Navy Deep Berry



Hibiscus PMS 2348C



Light Blue/ Light Stone PMS 7451C



Light Pink PMS 196C



Light Stone/ Classic Navy PMS 9202C



Texas Orange/ Light Stone PMS 7584C



PMS 2200C



PMS 7679C PMS 187C





Royal/ Classic Navv PMS 7687C



Steel Grey / Light Stone PMS 7540C



Stone PMS NO MATCH



Strong Blue PMS 2133C



Teal Green PMS 7715C



PMS 2452C



Classic Navy/

Light Stone

PMS 433C

White/ Light Stone PMS 9202C

Port Authority[®] Long Sleeve Easy Care Shirt. S608/S608ES

This comfortable wash-and-wear shirt is indispensable for the workday. Wrinkle resistance makes this shirt a cut above the competition so you and your staff can be, too.

- 4.5-ounce, 55/45 cotton/poly
- Button-dow n collar
- Dyed-to-match buttons
- Left chest pocket
- Back box pleat
- Rounded adjustable cuffs
- White, Athletic Gold, Texas Orange, Red, Burgundy, Coffee Bean, Light Blue, Navy, Classic Navy, Steel Grey, Purple and Black have a Light Stone contrast neckband.
- Light Stone and Royal have a Classic Navy contrast neckband.
- Dark Green has a Navy contrast neckband.

CARE INSTRUCTIONS

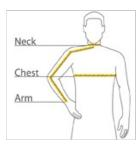
Machine w ash w arm w ith like colors. Only non-chlorine bleach when needed. Tumble dry low. Warm iron if necessary.



front



HOW TO MEASURE



CHEST WIDTH

Measure under the arm and around the fullest part of the chest with arms down, keeping tape horizontal.

NECK

Measure around the fullest part of the neck at the base.

ARM

Place hand on hip. Start at the center of the back of the neck and measure across the shoulder, to the elbow, and then down to the wrist.

COLOR INFORMATION



Black/ Light Stone Burgundy/ Light PMS NTR BLACK Stone



PMS 533C



Navy/ Light Stone Purple/ Light Stone Red/ Light Stone PMS 7679C PMS 187C



Classic Navy/ Light Stone



Royal/ Classic Navv PMS 7687C

PMS 7763C



Court Green PMS 7724C



Steel Grey / Light Stone PMS 7540C



PMS 5467C



Stone Strong Blue PMS NO MATCH PMS 2133C



Dark Green/ Navy Light Blue/ Light Stone



Teal Green PMS 7715C

Light Pink



Classic Navv



Texas Orange/ Light Stone PMS 7584C



Maui Blue PMS 2200C



Mediterranean Blue PMS 2118C



Ultramarine Blue PMS 7455C



White/ Light Stone

Port Authority[®] Ladies Long Sleeve Easy Care



This comfortable wash-and-wear shirt is indispensable for the workday. Wrinkle resistance makes this shirt a cut above the competition so you and your staff can be, too.

- 4.5-ounce, 55/45 cotton/poly
- Traditional, relaxed look
- Open collar
- Dyed-to-match buttons
- Adjustable cuffs
- White, Athletic Gold, Texas Orange, Red, Burgundy, Coffee Bean, Light Blue, Navy, Classic Navy, Steel Grey, Purple and Black have a Light Stone contrast neckband.
- Light Stone and Royal have a Classic Navy contrast neckband.
- Dark Green has a Navy contrast neckband.

CARE INSTRUCTIONS

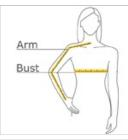
Machine w ash w arm w ith like colors. Only non-chlorine bleach when needed. Tumble dry low. Warm iron if necessary.



front



HOW TO MEASURE



BUST

Measure under the arm and around the fullest part of the bust with arms down, keeping tape horizontal.

ARM

Place hand on hip. Start at the center of the back of the neck and measure across the shoulder, to the elbow, and then down to the wrist.

SIZE CHART

	XS	S	M	L	XL	XXL	3XL	4XL	5XL	6XL
Size	2	4/6	8/10	12/14	16/18	20/22	24/26	28/30	32/34	36/38
Bust	32-34	35-36	37-38	39-41	42-44	45-47	48-51	52-55	56-59	60-63
Arm	30-30 3/4	30 3/4-31 1/2	31 1/2-32	32-32 1/2	32 1/2 - 33	33-33 3/8	33 3/8-33 3/4	33 3/4-34 1/2	34 1/4-34 3/4	34 1/2-35

COLOR INFORMATION



Black/ Light Stone Burgundy/ Light PMS NTR BLACK Stone



PMS 7428C



Classic Navy/ Light Stone PMS 433C



Clov er Green PMS 7763C

PMS 7679C

Mediterranean Blue Navy/ Light Stone Purple/ Light Stone Red/ Light Stone



Court Green PMS 7724C

PMS 187C



PMS 5467C

Royal/ Classic

PMS 7687 C

Navy



Steel Grey / Light

Stone

PMS 7540C

Dark Green/ Navy Deep Berry PMS 7650C



Hibiscus PMS 2348C

Stone

PMS NO MATCH



Light Blue/ Light Stone PMS 7451C

Strong Blue

PMS 2133C



Light Pink PMS 196C

Teal Green

PMS 7715C



Classic Navy



Texas Orange/ Light Stone PMS 7584C



Tropical Pink



PMS 2118C

PMS 533c







HARRITON'

M500S primeplus

Harriton Men's Easy Blend™ Short-Sleeve Twill Shirt with Stain-Release

Features

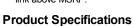
- Extra stitching at seams and buttons
- Flat-felled seam finishing
- Signature horn-style buttons with Harriton logo
- Hemmed short-sleeves
- Button-down collar
- Left-chest pocket
- Full back yoke and back pleat
- Carbon neutral style in partnership with Green Story third party verified carbon offset program. For more information click on carbon neutral link above MSRP.

Fabric

- 4.5 oz/yd2, 155 gsm
- 55% cotton, 45% polyester twill
- Wrinkle-resistant and stain-release fabric

Sizes

■ XS - 4XL




	XS	S	М	L	XL	2XL	3XL	4XL
BODY WIDTH	20	21.5	23	24.5	26	28	30	31.5
FULL BODY LENGTH	28.00	29.00	30.00	31.00	32.00	32.50	33.50	34.50
NECK CIRCUMFERENCE	15.50	16.00	16.50	17.00	17.50	18.50	19.50	20.50
SLEEVE LENGTH	19.5	20	20.5	21	21.5	22	22.5	23

Size Chart

	XS	S	M	L	XL	2XL	3XL	4XL
CHEST	32-34	35-38	39-41	42-45	46-49	50-52	53-56	57-60
NECK/COLLAR	13.5- 14	14.5- 15	15.5- 16	16.5- 17	17.5- 18	18.5- 19	19.5- 20	20.5- 21

6 Available Colors









BACK VIEW











HARRITON'

M500SW

Harriton Ladies' Easy Blend™ Short-Sleeve Twill Shirt with Stain-Release

Features

- Extra stitching at seams and buttons
- Flat-felled seam finishing
- Signature horn-style buttons with Harriton logo
- Front and back darts for feminine shaping
- Hemmed short-sleeves
- Spread collar
- Carbon neutral style in partnership with Green Story third party verified carbon offset program. For more information click on carbon neutral link above MSRP.

Fabric

- 55% cotton, 45% polyester twill with stain-release
- Wrinkle-resistant

Sizes

XS - 3XL







SIDE VIE


Product Specifications

	XS	S	М	L	XL	2XL	3XL
BODY WIDTH	18.25	19.25	20.25	21.75	23.75	26.75	28.75
FULL BODY LENGTH	24.63	25.63	26.63	27.63	28.63	30.13	31.13
NECK CIRCUMFERENCE	14.75	15.25	15.75	16.25	16.75	17.50	18.75
SLEEVE LENGTH	15.25	16.00	16.75	17.44	18.25	19.25	20.50

Size Chart

	xs	S	М	L	XL	2XL	3XL
CHEST	31-32	33-35	36-38	39-42	43-45	46-49	50-53

6 Available Colors











DECO DECO



M500 primeplus

Harriton Men's Easy Blend™ Long-Sleeve **Twill Shirt with Stain-Release**

Features

- Extra stitching at seams and buttons
- Flat-felled seam finishing
- Signature horn-style buttons with Harriton logo
- Full back yoke and back pleat
- Two-button adjustable cuffs
- Button-down collar
- Left-chest pocket
- Carbon neutral style in partnership with Green Story third party verified carbon offset program. For more information click on carbon neutral link above MSRP.

- 4.6oz/yd² / 155 gsm, 55% cotton, 45% polyester twill
- Stain-release
- Wrinkle-resistant

Sizes

XS - 6XL







Product Specifications

	XS	S	М	L	XL	2XL	3XL	4XL	5XL
BODY WIDTH	20	21.5	23	24.5	26	28	30	31.5	33.5
FULL BODY LENGTH	28.00	29.00	30.00	31.00	32.00	32.50	33.50	34.50	35.63
NECK CIRCUMFERENCE	15.50	16	16.5	17	17.5	18.5	19.5	20.5	21.5
SLEEVE LENGTH	32.25	33.5	34.75	36	37	37.5	38	38.5	39

Size Chart

	XS	S	М	L	XL	2XL	3XL	4XL	5XL
CHEST	32-34	35-38	39-41	42-45	46-49	50-52	53-56	57-60	61-64
NECK/COLLAR	13.5- 14	14.5- 15	15.5- 16	16.5- 17	17.5- 18	18.5- 19	19.5- 20	20.5- 21	21.5- 22












15 Available Colors





PMS 209c



HARRITON'

M500W prime

Harriton Ladies' Easy Blend™ Long-Sleeve Twill Shirt with Stain-Release

Features

- Extra stitching at seams and buttons
- Flat-felled seam finishing
- Signature horn-style buttons with Harriton logo
- Darts and princess seams
- Two-button adjustable cuffs
- Spread collar
- Carbon neutral style in partnership with Green Story third party verified carbon offset program. For more information click on carbon neutral link above MSRP.

Fabric

- 4.6oz/yd² / 155 gsm, 55% cotton, 45% polyester twill
- Stain-release
- Wrinkle-resistant performance

Sizes

XS - 3XL







SIDE VIE

Product Specifications

	XS	S	M	L	XL	2XL	3XL
BODY WIDTH	18.25	19.25	20.25	21.75	23.75	26.75	28.75
FULL BODY LENGTH	24.63	25.63	26.63	27.63	28.63	30.13	31.13
NECK CIRCUMFERENCE	14.75	15.25	15.75	16.25	16.75	17.50	18.75
SLEEVE LENGTH	31	31.5	32	32.5	33	33.75	34.25

Size Chart

							
	xs	S	M	L	XL	2XL	3XL
CHEST	31-32	33-35	36-38	39-42	43-45	46-49	50-53












17 Available Colors

PMS white





Essential Fleece Crewneck Sweatshirt. PC90



Nothing is better for relaxing than our 9-ounce favorite at a budget-friendly price.

- 9-ounce, 50/50 cotton/poly fleece
- Air jet yarn for softness

Due to the nature of 50/50 cotton/polyester neon fabrics, special care must be taken throughout the printing process.

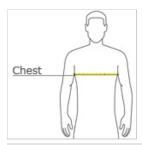
CARE INSTRUCTIONS

Machine wash cold, inside out, with like colors. Only nonchlorine bleach w hen needed. Tumble dry medium. Mediumhot iron. Do not iron decoration.





HOW TO MEASURE



CHEST WIDTH

Measure under the arm and around the fullest part of the chest with arms down, keeping tape horizontal.

SIZE CHART

	S	М	L	XL	2XL	3XL	4XL
Chest	35-37	38-40	41-43	44-46	47-49	50-53	54-57

COLOR INFORMATION



3С



Red Roy al PMS 200C PMS 2133C



7C

Athletic Heather Cardinal PMS COOL GRAY PMS COOL GRAY PMS 7638C



Safety Green PMS NO MATCH



Charcoal Dark Green PMS COOL GRAY PMS 560C

White

PMS WHITE



Safety Orange PMS 021 C



Jet Black PMS NTR BLACK PMS 340C





Maroon PMS 490C



Navy PMS 2380C



PMS 172C



PMS 7672C



Sport-Tek[®] Pullover Hooded Sweatshirt. ST254



A proven winner improved with an updated fit, beefier rib knit details and a three-panel hood. It's also colorfast and resists shrinkage.

- 9-ounce, 65/35 ring spun combed cotton/poly fleece
- Tw ill-taped neck
- Dyed-to-match draw cord
- 2x2 rib knit cuffs and hem with spandex
- Fully coverseamed
- Front pouch pocket

*Please note: This product is transitioning from woven labels to tag-free labels. Your order may contain a combination of both labels

CARE INSTRUCTIONS

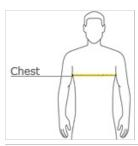
Machine wash cold with like colors. Do not bleach. Tumble dry low. Warm iron if necessary.







HOW TO MEASURE



CHEST WIDTH

Measure under the arm and around the fullest part of the chest with arms down, keeping tape horizontal.

SIZE CHART

	XS	S	М	L	XL	2XL	3XL	4XL
Chest	32-34	35-37	38-40	41-43	44-46	47-49	50-52	53-55



Athletic Heather PMS 7540C



Black
PMS NTR BLACK



Forest Green PMS 553C



Graphite Heather
PMS COOL GRAY



Maroon PMS 504C



True Navy



True Red PMS 200C



True Royal



Vintage Heather PMS COOL GRAY 9C



Sport-Tek[®] Ladies Pullover Hooded Sweatshirt. LST254



A proven winner improved with an updated fit, beefier rib knit details and a three-panel hood. It's also colorfast and resists shrinkage.

- 9-ounce, 65/35 ring spun combed cotton/poly fleece
- Tw ill-taped neck
- Dyed-to-match draw cord
- 2x2 rib knit cuffs and hem
- Fully coverseamed
- Set-in sleeves
- Front pouch pocket

*Please note: This product is transitioning from woven labels to tag-free labels. Your order may contain a combination of both labels

CARE INSTRUCTIONS

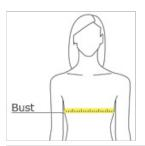
 $\label{eq:machine} \mbox{Machine w ash cold w ith like colors. Do not bleach. Tumble dry low. Warm iron if necessary.}$



front



HOW TO MEASURE



BUST

Measure under the arm and around the fullest part of the bust with arms down, keeping tape horizontal.

SIZE CHART

	XS	S	M	L	XL	XXL	3XL	4XL
Size	2	4/6	8/10	12/14	16/18	20/22	24/26	28/30
Bust	32-34	35-36	37-38	39-41	42-44	45-47	48-51	52-55



Black PMS NTR BLACK



Graphite Heather PMS COOL GRAY



True Navy PMS 533C



Vintage Heather PMS COOL GRAY

Port Authority [®] Collective Smooth Fleece Jacket. F904



A smooth face, brushed back and contrast coverstitching make this w arm fleece jacket a classier alternative to more casual fleece.

- Can be zipped in and secured by snap attachments inside an outer Collective layer
- 5.9-ounce, 100% polyester fleece
- Slightly longer length
- Molded center front zipper
- Front reverse-coil zippered pockets
- Open cuffs and hem

CARE INSTRUCTIONS

Machine Wash Cold With Like Colors. Do Not Use Fabric Softener. Tumble Dry Low. Remove Promptly. Only Non-Chlorine Bleach When Needed. Cool Iron If Necessary. Do Not Dry Clean.

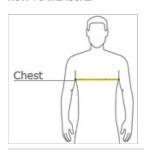


front



back

HOW TO MEASURE



CHEST WIDTH

Measure under the arm and around the fullest part of the chest with arms down, keeping tape horizontal.

SIZE CHART

	3XL	4XL	XS	S	М	L	XL	2XL
Chest	50-53	54-57	32-34	35-37	38-40	41-43	44-46	47-49



Deep Black
PMS NTR BLACK



Graphite PMS 7540C



Gusty Grey PMS COOL GRAY 8C



Night Sky Blue PMS 654C



River Blue Navy PMS 533C

Port Authority [®] Ladies Collective Smooth Fleece Jacket. L904



A smooth face, brushed back and contrast coverstitching make this w arm fleece jacket a classier alternative to more casual fleece.

- Can be zipped in and secured by snap attachments inside an outer Collective layer
- 5.9-ounce, 100% polyester fleece
- Slightly longer length
- Ruching at collar
- Molded center front zipper
- Front reverse-coil zippered pockets
- Open cuffs and hem
- Tulip hem

CARE INSTRUCTIONS

Machine w ash cold w ith like colors; do not use fabric softener; tumble dry low; remove promptly; only non-chlorine bleach w hen needed; cool iron if necessary; do not dry clean.

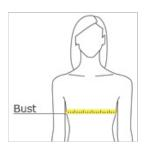


front



back

HOW TO MEASURE



BUST

Measure under the arm and around the fullest part of the bust with arms down, keeping tape horizontal.

SIZE CHART

	XS	S	М	L	XL	XXL	3XL	4XL
Size	2	4/6	8/10	12/14	16/18	20/22	24/26	28/30
Bust	32-34	35-36	37-38	39-41	42-44	45-47	48-51	52-55



Deep Black PMS NTR BLACK



Graphite PMS 7540C



Night Sky Blue PMS 654C



Red Pepper PMS 186C



River Blue Navy PMS 533C

Port Authority[®] Colorblock Value Fleece Jacket. F216



Side colorblocking makes this low-pill midw eight fleece jacket particularly striking. Extra soft, it delivers comfortable w armth at a very competitive price.

- 8.3-ounce, 100% polyester
- Tw ill-taped neck
- Reverse coil zipper
- Chin guard
- Knotted zipper pulls
- Front zippered pockets
- Open cuffs
- Open hem with draw cord and toggles for adjustability

CARE INSTRUCTIONS

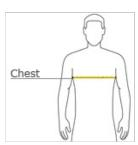
Machine w ash cold. Only non-chlorine bleach w hen needed. Tumble dry low Cool iron on reverse side if necessary



front



HOW TO MEASURE



CHEST WIDTH

Measure under the arm and around the fullest part of the chest with arms ${\sf dow}\, {\sf n}$, keeping tape horizontal.

SIZE CHART

	XS	S	М	L	XL.	2XL	3XL	4XL
Chest	32-34	35-37	38-40	41-43	44-46	47-49	50-53	54-57



Black/ Battleship Grey PMS NTR BIACk C



Deep Smoke/ Battleship Grey PMS 425 C



True Navy/ Battleship Grey PMS 276 C

Port Authority[®] Ladies Colorblock Value Fleece Jacket. L216



Side colorblocking makes this low-pill midw eight fleece jacket particularly striking. Extra soft, it delivers comfortable w armth at a very competitive price.

- 8.3-ounce, 100% polyester
- Tw ill-taped neck
- Reverse coil zipper
- Chin guard
- Knotted zipper pulls
- Front zippered pockets
- Open cuffs
- Open hem with draw cord and toggles for adjustability

CARE INSTRUCTIONS

Machine w ash cold. Only non-chlorine bleach w hen needed. Tumble dry low. Cool iron on reverse side if necessary

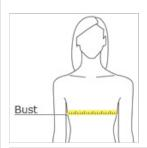


front



back

HOW TO MEASURE



BUST

Measure under the arm and around the fullest part of the bust with arms down, keeping tape horizontal.

SIZE CHART

	XS	S	М	L	XL	XXL	3XL	4XL
Size	2	4/6	8/10	12/14	16/18	20/22	24/26	28/30
Bust	32-34	35-36	37-38	39-41	42-44	45-47	48-51	52-55



Black/ Battleship Grey PMS NTR BIACk C



Deep Smoke/ Battleship Grey PMS 425 C



True Navy/ Battleship Grey PMS 276 C

DEVON & JONES®

D700 prime

Devon & Jones Men's Three-Season Classic Jacket

Features

- Sturdy Black enamel front-zipper
- InconspicuZip[™] for clean embroidery
- Raglan sleeves
- Outside zip pockets, inside zip security pocket
- YKK zippers
- Banded-bottom

Fabric

- 100% taslon nylon shell w/microfleece lining & lightweight polyfill insulation
- Nylon-lined sleeves

Sizes

■ S - 6XL

Product Specifications

	S	M	L	XL	2XL	3XL	4XL	5XL	6XL
BODY LENGTH	28	28.5	29	29.5	30	30.5	31	31.5	32
BODY WIDTH	25	26 1/2	28	29.5	31	32.5	34	35.5	37
FULL BODY LENGTH	27.5	28	28.5	29	29.5	30	30.5	-	-
SLEEVE LENGTH	34.5	35.75	37	38.25	39.5	40.75	42	43	44

Size Chart

	S	М	L	XL	2XL	3XL	4XL	5XL	6XL
CHEST	35-38	39-41	42-45	46-49	50-52	53-56	57-60	61-64	65-68












7 Available Colors





JT15 primeplus

Dickies Men's 8 oz. Lined Eisenhower Jacket

Features

- 4 oz. nylon taffeta lining quilted to polyurethane foam
- Full front heavy-duty brass zipper
- Stain-release
- Set-in sleeves with button cuffs; adjustable tabs at waistband
- Slash front pockets, pencil pocket on sleeve and inside pocket

Fabric

- 8 oz., 65% polyester, 35% cotton twill shell
- 4 oz. nylon taffeta lining quilted to polyurethane foam
- Durable water-repellent (DWR) finish

Sizes

■ S - 4XL

Product Specifications

	S	М	L	XL	2XL	3XL	4XL
BODY LENGTH	26	27	27	27	27	28	28
BODY WIDTH	44	48	52	56	60	64	68
SLEEVE LENGTH	33.5	34.5	35	35.5	36.5	37	38








SIDE VIE



4 Available Colors





Carhartt[®] Duck Detroit Jacket CT103828



The original Detroit Jacket built a reputation for toughness on the backs of warehouse workers, farmhands and ranchers across America. With its signature corduroy collar and heavyw eight fabric, this updated Detroit jacket is a rugged layer worthy of any job.

- 12-ounce, firm hand, 100% ring spun cotton duck canvas
- Water-repellent and wind-resistant
- Blanket-lined body for warmth
- Quilted nylon sleeve lining for easy on-and-off
- Corduroy-trimmed collar with hidden snaps for optional hood
- Two-way brass center-front zipper
- Left chest pocket with zipper closure
- Tw o interior pockets
- Two low er-front pockets
- Pleated bi-sw ing back
- Snap adjustable cuffs and waist
- Carhartt-strong, triple-stitched main seams
- Carhartt label sew n on left pocket
- Relaxed fit

CARE INSTRUCTIONS

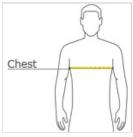
Machine wash cold like colors, Do not bleach, Tumble dry low, Steam iron shell only, Do not dry clean







HOW TO MEASURE



CHEST WIDTH

Measure under the arm and around the fullest part of the chest with arms down, keeping tape horizontal.

SIZE CHART

	S	М	L	XL	2XL	3XL	4XL	5XL
Chest	34-36	38-40	42-44	46-48	50-52	54-56	58-60	62-64



Black PMS NTR BLACK



Carhartt Brown PMS 463C